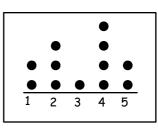
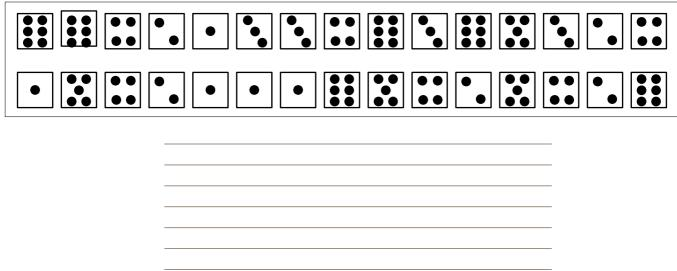
Name:

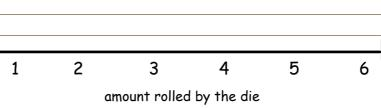
Data can be displayed using dot plots.

The results from 30 rolls of a die are shown. Display the results using a dot plot.



8





The tables show how many people in each child's family. Display the results using a dot plot.

				_						
Joe	6	Gina	7							
Abbey	3	David	8]						
Salim	5	Rob	7							
Kym	5	Lina	4							
Ahn	4	Mario	4							
Fred	3	Tina	6							
Andy	7	Greg	3							
Greg	6	Sebb	2							
Rina	2	Lara	3]						
May	4	Lottie	3]						
Kevin	4	Jema	5]	2	3	4	5	6	-
Alice	8	Tony	7		number of people in the family					

©Studyladder